


Oil / Water Cooler Series BWT



- High exchange efficiency
- Equally distributed turbulent flow
- Little installation space required
- High fatigue life

DE 34 0001 08/2013

Page 1/8

- Low water consumption
- Maintenance free
- Broad temperature range
- Easy installation

Bühler Technologies GmbH D - 40880 Ratingen, Harkortstr. 29 Tel.: + 49 (0) 2102 / 4989-0 Fax: + 49 (0) 2102 / 4989-20 Internet: www.buehler-technologies.com e-mail: fluidcontrol@buehler-technologies.com

Why Coolers?

There are basically two main concepts in the development of fluid power systems. One is to design systems minus a cooler and if the operational conditions show in practice that the system needs a cooler to install it later.

This however requires compromises that usually result in financial overspend.

The other concept recognises that a system originally designed with an integrated cooler can be built more compact, needs less installation space and runs more reliable due to the stabilized temperature of the fluid.

Why Bühler?

Since water is becoming a precious resource, significantly reduced water consumption is favoured by the system designers. After over 25 years experience in design and sales of traditional tube and shell heat exchangers Bühler recognised that a new concept was required to meet the increasing demand for water conservation.

The plate heat exchanger fulfills this requirement particularly for the fluid power market.

In cooperation with a well-known international manufacturer of plate heat exchangers, Bühler has developed a comprehensive range of braced plate coolers specifically for fluid power applications. Bühler has been offering this new concept of oil / water coolers now for over five years with increasing recognition and success.

If our comprehensive standard range of products does not have an answer for your application we will be pleased to find special solutions for your application.

The data contained in this leaflet is sufficient to determine the right cooler for your application. However, we can offer you a software which makes this sizing easier.





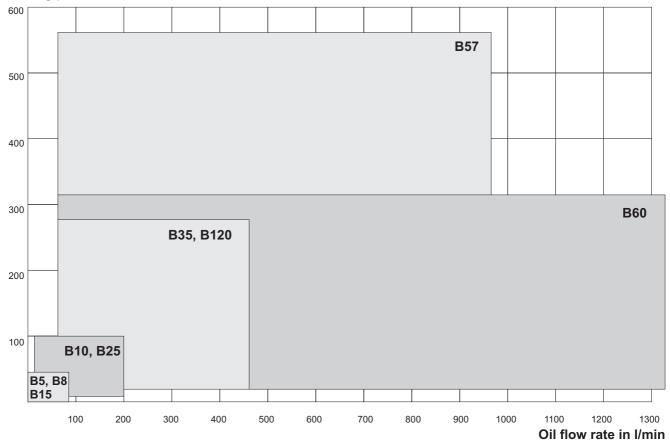
Description

The BWT oil / water coolers consist of a number of profiled stainless steel plates. The direction of the profile is reversed on every other plate so that the ridges on adjacent plates intersect with another forming a network of contact points. The subsequent brazing process creates a very compact and pressure resistant package, which virtually utilizes all material for heat transfer.

Compared with traditional systems the complex geometry of the BWT plate cooler provides a highly turbulent flow with very equal distribution resulting in an outstanding heat transfer efficiency. Even at lower velocities a turbulent flow is insured which is constantly changing direction due to the profile and thus disturbing the boundary layer.

BWT plate coolers are much less prone to fouling than coolers of traditional design thanks to the smooth surface quality of the cooler plates and the turbulent flow. Experience shows that fouling is not a problem in plate coolers providing the application parameters have been indicated correctly.

Cooling performance of different BWT types



Cooling perfomance in kW

The diagram shows the range of performance of the different basic types. For a more precise calculation we can provide a software which is available upon request.

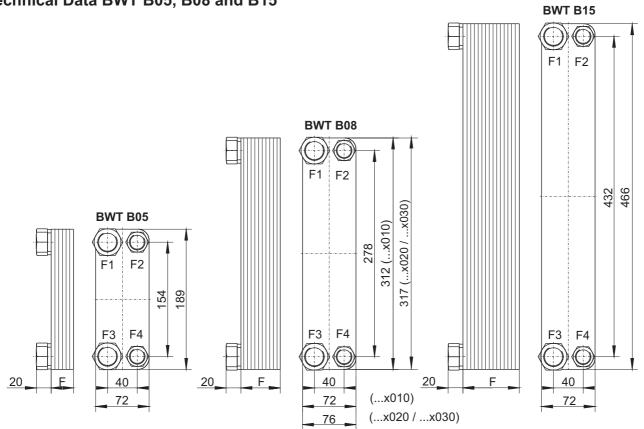
Approvals

General Data

BWT plate coolers are approved by the following authorities:		Material	stainless steel 1.4401, Cu 99,9% and Cu free braze material.		
Sweden	Statens Anläggningsprovning (SA)		Also non-Cu soldering material,		
Norway	Kjelkontrollen		special models B5-B28, see data		
Canada	Canadian Standard Association (CSA)		sheet DE340005.		
Germany	Technischer Überwachungsverein (TÜV)				
USA	Underwriters Laboratories (UL)	Operating pressure			
Finland	Teknillinen Tarkastuskeskus (TK)	static:	30 bar		
Switzerland	Schweizerischer Verein des Gase- und	dynamic:	5 mio cycles at 3 Hz, 20 bar		
	Wasserfaches (SVDB)		2		
EU	TRB801 No. 25	Operating temperature	+ 185°C		

Bühler is ISO 9001 certified

Technical Data BWT B05, B08 and B15

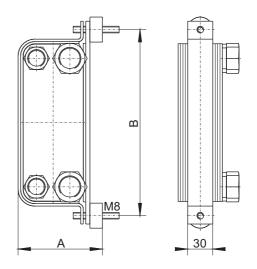


Туре	Part No.	F	Cooling performance kW	Oil ports F3, F1 SW	Water ports F2, F4 SW	Net Weight kg	Volumen Litre
BWT B05x010	3405010	30	1,5-5,0	G ¾ 36 mm	G ½ 27 mm	1,0	0,1
BWT B05x020	3405020	53	1,5-11	G ¾ 36 mm	G ½ 27 mm	1,5	0,2
<u>BWT B08x010</u>	3408010	30	2,5-6,0	G ¾ 36 mm	G ½ 27 mm	1,6	0,5
BWT B08x020	34080200	53	5,0-16	G ¾ 36 mm	G ½ 27 mm	2,0	1,0
BWT B08x030	34080300	76	10-25	G ¾ 36 mm	G ½ 27 mm	3,0	1,5
<u>BWT B15x030</u>	3415030	76	6,0-30	G ¾ 36 mm	G ½ 27 mm	4,0	2,0

030

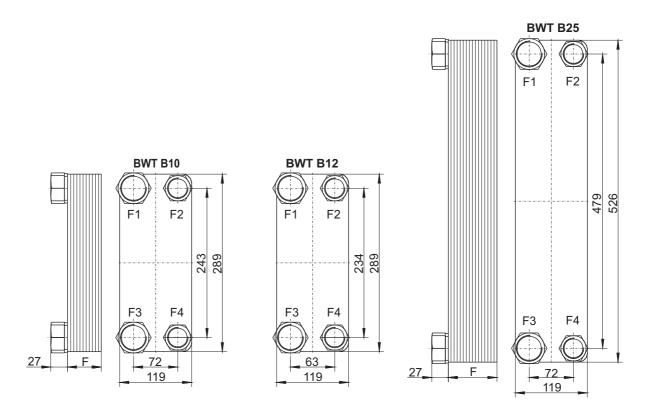
Mounting Brackets for BWT

Туре	Part No.	Α	В	
BB 05	34BB05	101	223	
BB 08	34BB08	101	347	for B08 x 010
BB 080	34BB080	108	355	for B08 x 020 x
BB 15	34BB15	101	501	



DE 34 0001 08/2013 Page 4/8

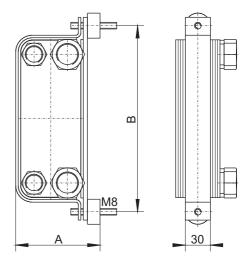
Technical Data BWT B10/B12 and B25



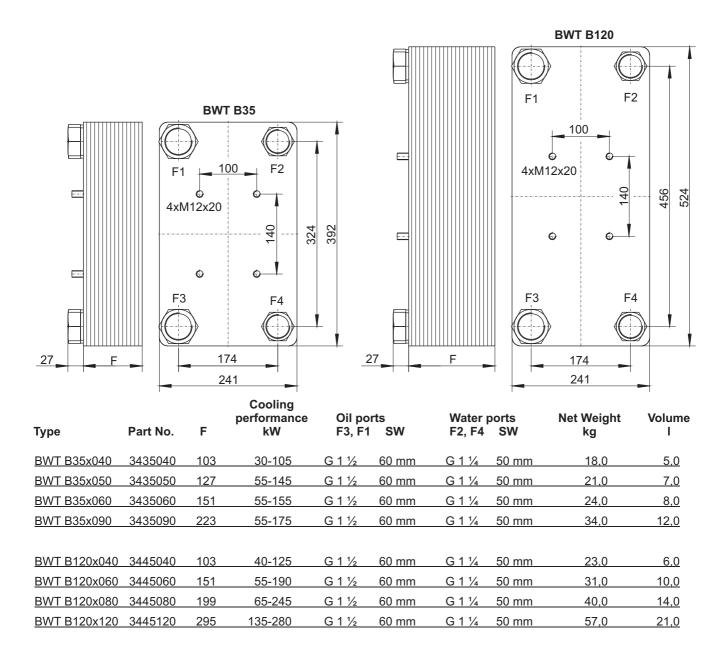
Туре	Part No.	F	Cooling performance kW	Oil por F3, F1		Water F2, F4		Net Weight kg	Volume I
BWT B10x020	3410020	49	5-25	G 1	41 mm	G ¾	36 mm	4,0	1,0
BWT B10x030	3410030	72	10-40	G 1	41 mm	G ¾	36 mm	5,0	1, <u>5</u>
BWT B10x040	3410040	94	10-50	G 1	41 mm	G ¾	36 mm	7,0	2,0
BWT B10x050	3410050	116	15-60	G 1 ¼	50 mm	G 1	41 mm	8,0	3,0
<u>BWT B10x070</u>	3410070	161	20-65	G 1 ¼	50 mm	G 1	41 mm	10,0	<u>3,5</u>
BWT B10x090	3410090	206	20-80	G 1 ¼	50 mm	G 1	41 mm	13,0	4,0
BWT B12Hx060	3412060	145	35-85	G 1 ¼	50 mm	G 1	41 mm	13,5	4,3
BWT B25x030	3425030	72	13-45	G 1 ¼	50 mm	G 1	41 mm	10,0	2,0
<u>BWT B25x040</u>	3425040	94	13-65	G 1 ¼	50 mm	G 1	41 mm	12,0	3,0
BWT B25x060	3425060	139	20-90	G 1 ¼	50 mm	G 1	41 mm	17,0	5,0
<u>BWT B25x080</u>	3425080	184	25-105	G 1 ¼	50 mm	G 1	41 mm	21,0	7,0

Mounting Brackets for BWT

Туре	Part No.	Α	В
BB 10	34BB10	146	323
BB 25	34BB25	146	558



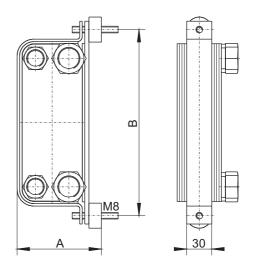
Technical Data BWT B35 and B120



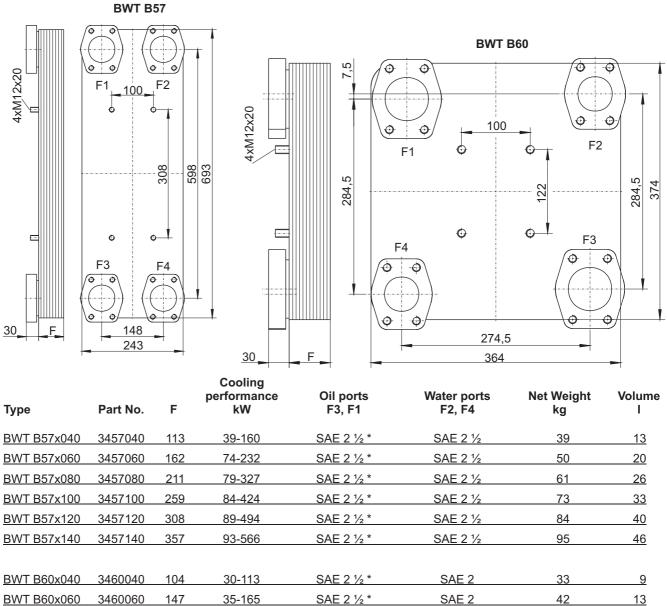
Mounting Brackets for BWT

Туре	Part No.	Α	В
BB 35	34BB35	270	426
BB 120	34BB45	270	558

We recommend using two brackets for the types B35-090 and B120-060 up to B120-120.



DE 34 0001 08/2013 Page 6/8



DIVI DOOXOOO	0400000	171	00 100			74	10
BWT B60x080	3460080	190	40-216	SAE 2 1/2 *	SAE 2	52	17
BWT B60x100	3460100	232	43-267	SAE 2 1/2 *	SAE 2	61	22
BWT B60x120	3460120	275	56-301	SAE 2 1/2 *	SAE 2	70	26
BWT B60x140	3460140	318	76-316	SAE 2 1/2 *	SAE 2	80	31

* SAE flanges: nominal pressure 3000 psi

Installation

The BWT plate cooler should be located to allow free access from all sides and good visibility. There are no particular installation restrictions, however the unit should be easy to drain in case of open air installation to prevent freezing.

Connection of oil and water circuits.

The connections from cooler to the system should be stress and vibration free. The use of flexible hoses or compensators is highly recommended. Please comply with local safety requirements and avoid any risk to the environment from oil spills etc.