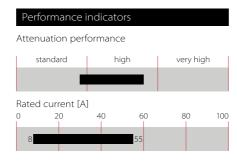


# Compact EMC/RFI Filter for Motor Drives



- Compact filter solution for single-phase motor drive applications
- Industrial grade safety terminal blocks
- Designed to meet EN 55011/14/22
- Compliant with IEC 60950





#### **Technical specifications**

Maximum continuous operating voltage	1x 250 VAC
Operating frequency	dc to 400 Hz
Rated currents	8 to 55 A @ 40°C max.
High potential test voltage	P -> E 2000 VAC for 2 sec P -> N 1100 VDC for 2 sec
Protection category	IP 20
Overload capability	4x rated current at switch on, 1.5x rated current for 1 minute, once per hour
Temperature range (operation and storage)	-25°C to +100°C (25/100/21)
Flammability corresponding to	UL 94 V-2 or better
Design corresponding to	UL 1283, CSA 22.2 No. 8 1986, IEC/EN 60939
MTBF @ 40°C/230 V (Mil-HB-217F)	420,000 hours

#### **Approvals**









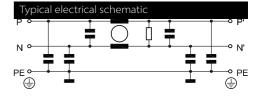


#### **Features and benefits**

- High component values optimized for common and differential-mode attenuation in the lower frequency range makes this filter ideal for a large variety of single-phase motor drive applications
- I Supplied in a relatively small housing design with safety terminal blocks for fast and easy installation in primarily industrial environments
- I FN 350 also meets IEC 60950 requirements, thus providing additional application flexibility

#### **Typical applications**

- Single-phase motor drives
- Automation equipment
- Power supplies, SMPS
- Office equipment
- I Testing and measurements equipment



#### Filter selection table

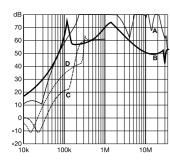
Filter	Rated current @ 40°C (25°C)	Leakage current* @ 230 VAC/50 Hz	Power loss @ 25°C/50 Hz	Input/Output connections	Weight
	[A]	[mA]	[ <b>w</b> ]		[kg]
FN 350-8-29	8 (9.0)	4.9	5.2	-29	0.7
FN 350-12-29	12 (13.5)	4.9	5.7	-29	0.7
FN 350-20-29	20 (22.4)	4.9	6.1	-29	0.7
FN 350-30-33	30 (33.6)	5.4	6.1	-33	0.7
FN 350-55-33	55 (61.5)	11.0	9.9	-33	1.2

<sup>\*</sup> Maximum leakage under normal operating conditions. Note: if the neutral line is interrupted, worst case leakage could reach twice this level.

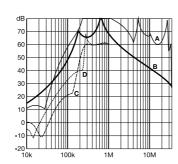
## **Typical filter attenuation**

Per CISPR 17; A = 50  $\Omega$ /50  $\Omega$  sym; B = 50  $\Omega$ /50  $\Omega$  asym; C = 0.1  $\Omega$ /100  $\Omega$  sym; D = 100  $\Omega$ /0.1  $\Omega$  sym

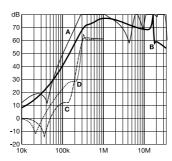




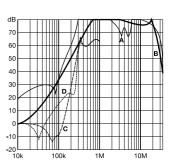
12 A types



20 and 30 A types

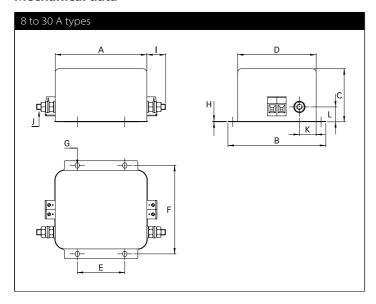


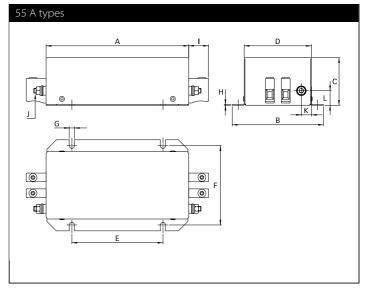
55 A types



3 EMC/EMI Products Datasheets 2016

#### **Mechanical data**





#### **Dimensions**

		_	_	_	
	8 A	12 A	20 A	30 A	55 A
Α	99.5	99.5	99.5	99.5	180
В	105	105	105	105	115
C	57	57	57	57.6	60
D	84.4	84.4	84.4	84.4	85
E	51	51	51	51	115
F	95	95	95	95	100
G	6 x 4.4	6 x 4.4	6 x 4.4	6 x 4.4	6.5
н	0.6	0.6	0.6	1.2	1
1	19.5	19.5	19.5	25	25
J	M6	M6	M6	M6	M6
K	18	18	18	16	12.9
L	16	16	16	19	18.3

All dimensions in mm; 1 inch = 25.4 mm Tolerances according: ISO 2768-m/EN 22768-m

### Filter input/output connector cross sections

	-29	-33
Solid wire	6 mm <sup>2</sup>	16 mm <sup>2</sup>
Flex wire	4 mm <sup>2</sup>	10 mm <sup>2</sup>
AWG type wire	AWG 10	AWG 6
Recommended torque	0.6-0.8 Nm	1.5-1.8 Nm

Please visit  $\underline{www.schaffner.com}$  to find more details on filter connectors.