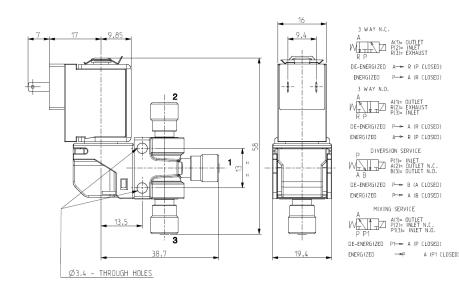
## **MICRO SOLENOID VALVE - DRY**

**3/2 - UF** (Universal function)
Direct acting - Total isolation **Slip-on** 

**D301** 



### **▶** GENERAL FEATURES

Total isolation micro solenoid valve: the actuator is totally isolated from the medium so that the wetted parts are just the body and the diaphragm. Minimum overall dimension. Possibility of disassembling for inspection. Reduced internal volumes:  $\sim$ 0,15 ml (0,15 c.c.).

Core duly coated by PTFE (polytetrafluoroethylene) based self lubricating material.

Suitable to shut off liquid and gaseous fluids (verify the compatibility of fluid with materials in contact).

### ► TECHNICAL FEATURES

Maximum allowable pressure (PS) 4 bar

Opening time ~10ms

Closing time -10°C +90°C

Max viscosity 5°E (~37 cStokes or mm²/s)

#### ► MATERIALS IN CONTACT WITH FLUID

Body PSU (Polysulphone) Sealing VMQ or FPM

**▶** COIL

Continuous duty ED 100%

Encapsulation material PET (polyethylene terephtalate) fiberglass reinforced

Insulation class F (155°C)

Ambient temperature -10°C +60°C

Electric connections DIN 46340

Protection degree IP 40 (EN 60529) with female wire terminals

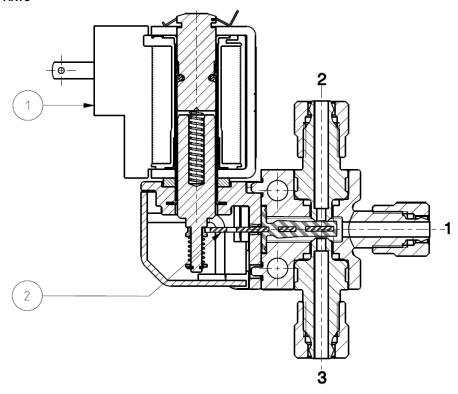
Voltages DC 2,8 x 0,5 totally insulated 12-24V (+10% -5%) (Other voltages on request).

	Orifice size (mm)	Differential pressure (bar)						Series and type		Power absorption					
Port size		Δp min	Δp max				Kv	Genes and type		i ower absorption			Coolings	Notes	Weight
			Gases		Liquids		(m <sup>3</sup> /h)		0-3	AC (VA)		DC	Sealings	Notes	(kg)
			AC	DC	AC	DC		Valve	Coil	Inrush	Holding	(W)			
Slip-on (*)	1,5	0	- ;	3		3	0,06	D301S54	ZE30A	-	-	4	VMQ	1	0,055
				3	-			D301V54					FPM		

### **▶** NOTES

- Available with Z031A coil on request (Electric connections: DIN 46340 micro-connector; Protection degree: IP65)
- 1 These valves can become 2/2 NC or 2/2 NO by mounting the screwed cap on the port as shown overleaf. The performances remain unchanged.
- (\*) Suitable for tube 3mm ID and 4,3mm OD.

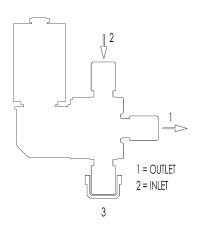
## ► SPARE PARTS



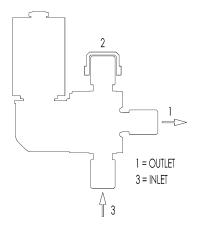
Kit description		Kit P.N.	Consisting of.			
Lever seal kit	D301S54 D301V54	2696903R 2696902R	Lever seal pos. 2			
Coil	ZE30A		Coil pos. 1			

# **ASSEMBLING SCHEME - SEE NOTE 1**

2/2 SOLENOID VALVE NC



## 2/2 SOLENOID VALVE NO



## ► MOUNTING

- Solenoid valve can be mounted in any position.